

Full-text Available Online at <u>www.ajol.info</u> and www.bioline.org.br/ja

Hydrocarbon Degradation Potentials of Bacteria Isolated from Spent Lubricating Oil Contaminated Soil

*1 EKANEM, J O; ² OGUNJOBI, A A

^{1.2}Department of Microbiology University of Ibadan, Nigeria *Corresponding author email: johnnykoko01@yahoo.com : aaoguniobi@hotmail

ABSTRACT: This study investigates the hydrocarbon degradation potentials of some bacteria isolated from spent lubrication oil on contaminated soil. Cleaning up petroleum hydrocarbon contaminated sites has been a major challenge. This has led to the exploration of many approaches to affect the cleanup of the polluted soils. A total of sixteen hydrocarbon degrading bacteria species were isolated from spent lubricating oil contaminated soil. The predominant species belonged to the genera *Pseudomonas* and *Enterobacter*. Three strains namely *Nocardia* sp., *Pseudomonas* and *Bacillus* sp showed the highest potential for hydrocarbon utilization. Their ability to degrade both the aliphatic (n-alkanes) and Polyaromatic Hydrocarbon (PAH) components of the spent lubricating oil in MSM was investigated after 21days of biodegradation studies using gas chromatographic (GC) techniques. Over 98% of the n-alkane and PAHs fraction of the spent lubricating oil supplied at 1.0%vv⁻¹ concentration were degraded by the three strains. *Nocardia* sp showed the highest percentage of degradation of about 99%. This study has shown that resident bacteria strains in lubricating oil contaminated soils have potential application in the bioremediation of oil polluted sites and enhance the possibility of developing models and strategies for removing hydrocarbon pollutants from the environment. © JASEM

https://dx.doi.org/10.4314/jasem.v21i5.26

Keywords: Biodegradation, hydrocarbon, spent lubricating oil, gas chromatography

Increasing exploration and production activities coupled with improper waste disposal practices has led to widespread contamination of both the aquatic and terrestrial ecological systems (Odokuma and Ikpe, 2003). Many microorganisms have the ability to utilize hydrocarbons as sole sources of carbon as energy for metabolic activities .and these micro organisms are widely distributed in the nature. The microbial utilization of hydrocarbons depends on the chemical nature of the compounds within the petroleum mixture and on environmental determinant (Adeline et al., 2009).Lubricating oil is a common contaminant in water and soils. Generally, lubricating oil comprises 80% of hydrocarbon lubricant, with the remainder being additives, which consists partly of diaryl, molybdenum disulfide, zinc zinc dithiophosphate, metal soaps and other organometallic compounds (Lu and Kaplan, 2008). Large amounts of lubricating oil are liberated into the environment when the motor oil is changed and disposed into gutters, water drains, open vacant plots and farmlands, a common practice by motor mechanics and generator mechanics (Odjeda and Sadiq, 2002). Spent lubricating oil is produced when new lubricating oil is subjected to high temperature and high mechanical strain (ATSDR, 1997). Despite efforts in some countries to recover and recycle used motor oils, significant amount of lubricants are input into the environment, particularly in environmentally sensitive applications such as forestry and mining, or through engine losses (Battersby, 2000). The rise in consumption of automotive lubricating oil is a worldwide problem and has increased, ending in large used oil volume and its waste (Koma et al., 2003). Contamination of soil by spent lubricating oil is prevalent in oil producing and industrialized countries of the world. The problem is more severe in the developing countries where there are no effective regulatory policies on the environment (Onuoha *et al.*, 2011). The presence of different types of automobile and machinery has resulted in an increase in the use of lubricating oil. Also, oil spills from industries, filling stations, loading and pumping stations, petroleum product depots during transportation and at auto mechanic workshops, all combine to contribute to soil contamination (Onuoha *et al.*, 2011).

Hydrocarbon contamination of the air, soil, fresh water especially by polycyclic aromatic hydrocarbon (PAHs) attracts public attention because many PAHs are toxic, mutagenic, and carcinogenic (Clemente et al., 2001). Prolong exposure of high oil concentration may cause the development of liver or kidney diseases, possible damage to the bone marrow and increased risk of cancer (Mishra et al., 2001; Lloyd and Cackette, 2011). The problems of pollution have led to the exploration of many remedial approaches to affect the cleanup of the polluted soils. Pollution control strategies involving physico-chemical methods have often aggravated the problem rather than eliminate it. Mechanical methods to reduce hydrocarbon pollution are expensive and time consuming. Biodegradation is favored as a good option for the remediation of polluted sites mainly because it uses inexpensive equipment, environmentally friendly and simple. Environmental Biotechnologies has through decade of intensive study devised means of combating the problems of environmental pollution through a method known as bioremediation. The process of bioremediation involves the transformation and breakdown of

complex organic molecules through bio stimulation and bio augmentation into simpler substances such as fatty acids, carbon-dioxide and water (Atlas, 1985).

Bioremediation is one of the forms of biodegradation which involves the use of microorganisms to detoxify or remove organic and inorganic xenobiotic compounds from the environment. The process relied upon microbial enzymatic activities to transform or degrade the contaminants from the environment (Philip et al., 2005). Hydrocarbon-degrading bacteria and fungi are widely distributed in marine, freshwater and soil habitats (Atlas and Bartha, 1973). The ability to isolate high numbers of certain oil-degrading microorganisms from oil-polluted environment is commonly taken as evidence that these microorganisms are the active degraders of that environment (Okerentugba and Ezeronye, 2003). Lack of essential nutrients such as nitrogen and phosphorus is one of the major factors affecting biodegradation of hydrocarbon by microorganisms in soil and water environment. In this study, we attempt to identify bacteria which can utilize spent lubricating oil as carbon and energy source from spent lubricating oil polluted soil.

MATERIALS & METHODS

Sample collection: Soil samples were collected from soil contaminated with spent lubricating oil in Southwest Nigeria. The soil samples were taken to the laboratory immediately for analysis.

Isolation of Hydrocarbon Utilizing Bacteria: Hydrocarbon utilizing bacteria in the soil sample were enumerated using modified mineral salt medium of Mills et al. (1978). The vapour phases transfer method (Amanchukwu et al., 1989) was used. A filter paper (Whatman No.1) saturated with sterile spent oil was aseptically placed on the inside of the inverted petri dishes and the culture plates were incubated at $(28 \pm 2^{\circ}C)$ for 7 days (Odokuma and Okpokwasili, 1993; Odokuma and Ibor, 2002). Colonies of different hydrocarbon utilizing bacteria were randomly picked and pure isolates were obtained by repeated subculturing on Nutrient agar (Oxoid). The bacteria isolates were characterized using microscopic techniques and biochemical tests. The identities of the isolates were determined by comparing their characteristics with those of known taxa as described by Bergey's manual of Determinative Bacteriology (Holt et al., 1994) and Cheesbrough (2006). The cultures used for biochemical test were between 18 to 24 hours old.

Preparation of Standard Cultures for Axenic Bacterial Isolates: Standard cultures were prepared for the isolates adapting the methods of Gerhardt *et al.* (1994) and Seely and Van-Denmark (1981). One hundred (100) ml of mineral salt broth was dispensed into each of three different conical flasks and inoculated with each purified isolate from each stock culture and incubated at 28° C for 24hr. after incubation, the cultures were serially diluted up to 10^{-2} and 0.1ml of each was added into sterile plates. Cool molten nutrient agar was added to the inoculated plates and incubated at 37° C for 24hr. The plate counts were recorded and the values obtained were expressed as standard number of cells present in 0.1ml of the broth. This was used as the standardized culture.

Screening for the Ability of Microbial Isolates to Utilize Spent Lubricating Oil as Sole Carbon Source: The microbial isolates were screened for the ability to utilize spent lubricating oil as sole carbon source using mineral salt medium as described by Mills et al. (1978). The method employed was adapted from Okpokwasili and Okorie (1988). The medium (9.0ml) was dispensed into test tubes. Into each of the test tubes, 1.0ml of the spent lubricating oil added. After capping, all the test tubes were sterilized at 121°C for 15 minutes and allowed to cool. On cooling, the first set of the test tubes were inoculated with 0.1ml of standardized bacterial cell suspension of the respective bacterial isolates. The test tubes which served as control were not inoculated. All the test tubes were incubated in Shaker Incubator (G24 Environmental Shaker, New Brunswick Scientific Co., Inc.) at 150rpm at 30°C for 14 days after which each tube was scored for optical density (OD) using Jenway 6405 uv/vis. The optical density of the culture was measured at 600 nm.

Biodegradation Studies of Selected Isolates: Isolates that showed good utilization potentials of spent lubricating oil during the screening test were selected for biodegradation studies. The ability of the bacterial isolates to degrade spent lubricating oil was confirmed by inoculating each isolate into 250ml Erlenmeyer flasks containing 100ml mineral salt medium as described by Mills et al. (1978) and modified by Okpokwasili and Okorie (1988). The medium was supplemented with 1.0% (v/v) spent lubricating oil as sole carbon and energy source. The isolates were previously grown in a mineral salt medium with 1.0% (v/v) spent lubricating oil to a cell density of 10⁸ ml⁻¹ and were inoculated into the medium with 5.0% (v/v) as inoculum. This was cultivated at room temperature in a rotary shaker at 150rpm for 21 days. The optical density (OD), total viable count and pH of the culture media were monitored every 3 days during the period of the studies as biodegradation indices and the residual hydrocarbon concentration (TPH) was determined using gas chromatography flame ionization detector (GC-FID).

Extraction of Samples for TPH Determination: Liquid-liquid extraction procedure was used. A 100 ml of sample was extracted in a glass separating

funnel fitted with a glass stopper using 3 ml of hexane as extractant. The separating funnel was shaken vigorously for at least 3 minutes and the organic layer was allowed to separate clearly from the aqueous phase for a minimum of 5 minutes, after which, the organic layer was collected into a separate glass bottle. The extraction was repeated thrice for each sample. Water residues were expelled from the organic layer by passing extracts through funnels containing anhydrous sodium sulphate. Clean-up of the extracts was achieved with a glass syringe loaded with silica gel, glass wool and anhydrous sodium sulphate and then eluted with about 10 ml of hexane. The syringe was first conditioned by soaking in hexane before and after packing. Extracts were concentrated using rotary evaporators. Gas Chromatography Flame Ionization Detector (GC-FID) Analysis: Concentrated extracts was redissolved in dichloromethane (DCM) and the solution of extract was transferred to the bottle in which 10 ml of hexane had been added. Sample was injected by auto sampler into GC-FID. The peak areas for the residual hydrocarbons were measured, and the percentage decreases based on the areas of the control peaks were calculated. The values obtained were taken as quantitative measure of hydrocarbons.

RESULTS AND DISCUSSION

The ability of the bacteria isolates to utilize spent lubricating oil as the sole source of carbon and energy is shown in Table 1 below. *Pseudomonas* sp., *Bacillus* sp and *Nocardia* sp appeared to be the best with absorbance of 0.406, 0.327 and 0.310 respectively.

Table 1: Hydrocarbon utilization of bacterial is	olates
--	--------

Isolate code	Bacteria	Absorbance
		at 600nm
S102	Micrococcus sp	0.279
S103	Enterobacter aerogenes	0.183
S104	Acinetobacter sp	0.087
S105	Enterobacter aerogenes	0.168
S106	Micrococcus sp	0.265
S108	Bacillus sp	0.327
S109	Pseudomonas sp	0.406
S110	Pseudomonas sp	0.394
S111	Staphylococcus sp	0.283
S112	Corynebacterium sp	0.177
S115	Proteus miabilis	0.234
S116	Staphylococcus sp	0.306
S119	Nocardia sp	0.310
S124	Acinetobacter sp	0.164

The ability of the selected strains to grow on spent lubricating oil was tested in MSM. Increase in turbidity, total viable count (TVC), reduction in residual oil concentration determined gravimetrically as well as disappearance of individual HC peaks by GC analysis were measured. Changes in pH, turbidity and TVC are shown in Figures 1-3.Relatively high turbidity was observed in less than three days in all the cultures. The oil layers were slowly emulsified and eventually disappeared with incubation. The

growth dynamics showed a consistent increase in TVC from day 0 to day 18 for *Bacillus sp* (4.5×10^6) -1.28×10⁸cfu/ml) before it declined. There was no decline in TVC for Pseudomonas sp (5.3×10⁶- 1.23×10^8) during the period of the study while Nocardia sp showed increase in TVC from day 0 to day 15 $(4.8 \times 10^6 - 2.32 \times 10^8)$ before decline. Hydrocarbons are naturally occurring compounds and the ability to utilize it is widely distributed among diverse microbial populations. In this study, indigenous bacteria with the ability to utilize hydrocarbon were employed to degrade the aliphatic and PAHs components of spent lubricating oil. The growth profile of the bacteria strain was similar to previous reports (Okerentugba and Ezeronye, 2003; Oboh et al., 2006; Sebiomo et al., 2010). Their increasing growth dynamics during degradation can be attributed to the constitutive expression of hydrocarbon assimilating capabilities or adaptation of the strains owing to previous exposure to exogenous hydrocarbons in spent lubricating oil, which may be followed by concomitant development of the ability to use the oil or its catabolic products as carbon and energy source (Adebusoye et al., 2007; Sebiomo et al., 2010; Omotayo et al., 2011). The reduction in the pH levels may have resulted from organic acids produced in the cultures. This was earlier reported by Okpokwasili and James (1995) and Oboh et al., 2006.

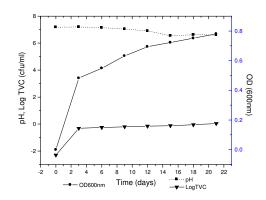


Fig 1: Growth profiles of Bacillus sp on spent lubricating oil

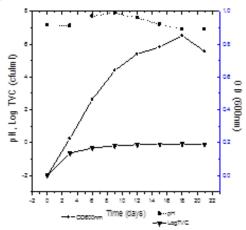


Fig 2: Growth profiles of Pseudomonas sp on spent lubricating oil

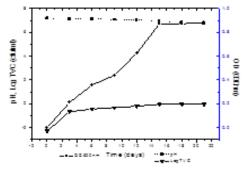


Fig 3: Growth profiles of Nocardia sp on spent lubricating oil

Polycyclic Aromatic Hydrocarbons (PAHs) and a range of Aliphatic Hydrocarbons (C_8-C_{40}) present in the spent lubricating oil were degraded by *Bacillus sp*, *Pseudomonas sp* and *Nocardia sp*. The extent of biodegradation was determined after 21 days using GC/FID. Figures 4 and 5 show the concentration (µgml⁻¹) of different residual PAHs and Aliphatic Hydrocarbons present in the spent lubricating oil at the end of the biodegradation studies.

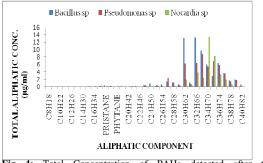


Fig 4: Total Concentration of PAHs detected after the biodegradation studies

Figures 6, 7 and 8 shows the percentage degradation of the Aliphatic, PAHs and Total Petroleum Hydrocarbon (TPH) component of the spent lubricating oil by Bacillus sp, Pseudomonas sp and Nocardia sp respectively. Figure 9 shows the chromatogram of the control sample for the aliphatic hydrocarbon containing no inoculated organism with 1% spent lubricating oil where C_8 - C_{10} were below detection limits. The components of aliphatic and polycyclic aromatic hydrocarbons (PAHs) present in the spent lubricating oil show that Nocardia sp (S119) was the most effective degrader of both the aliphatic and PAHs components of the hydrocarbon. It degrades from 5055.82µg/ml and 66.02µg/ml to 37.83µg/ml and 0.6µg/ml of aliphatic and PAHs respectively which corresponds to 99.3% and 99.1% degradation. Carbon chains between C₈ - C₁₃ were degraded by all the isolates below detection limits. Pseudomonas sp (S109) degraded C₁₄ -C₁₆, Phytane and C₂₀ below detection limits while Bacillus sp (S108) and Nocardia sp (S119) degraded all the PAHs except Chrysene which none of the organisms was able to degrade below detection limits.

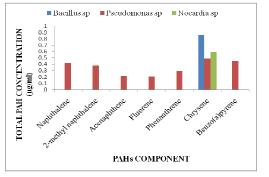


Fig 5: Total Concentration of Aliphatic Hydrocarbon detected after the biodegradation studies.

The GC analysis shows that all the bacteria strains degraded the total petroleum hydrocarbon (TPH) content above 98%. Similar work has reported the degradation of hydrocarbons by these bacteria species (Oyetibo et al., 2012). Mandri and Lin (2007) and Shojaosadati et al. (2008) had also reported the reduction of engine oil hydrocarbons by Pseudomonas sp. Some earlier findings (Facundo et al., 2001; Kulwadee et al., 2001; Amund et al., 1994; Obire, 1988) had shown that microbial consortia are better degraders than pure isolates. It was noted that individual organisms often metabolize limited range of hydrocarbon substrates (Marin et al., 1996), notwithstanding the pure cultures in this study were able to degradation short and middle chain aliphatic compounds extensively.

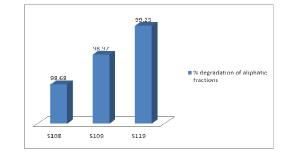


Fig 6: Percentage degradation of the Aliphatic components of spent lubricating oil by *Bacillus sp* (S108), *Pseudomonas sp* (S109) and *Nocardia sp* (S119)

However, the degradation of the long chain hydrocarbons was relatively low. Several authors have reported excellent degradation of oil by pure cultures. Malij *et al.* (2013) showed that *Bacillus can* degradation up to 82.41% and 81.56% of aliphatic and aromatic hydrocarbons. The ability of *Nocardia sp* to utilize spent lubricating oil has been documented (Idemudia *et al.*, 2014). It was observed that it could degrade high percentage of hydrocarbon in spent oil. Abioye *et al.* (2012) also reported that *Nocardia sp* demonstrated higher ability in utilizing hydrocarbon. These findings corroborate the data from this present study. The ability of *Nocardia sp* to utilize hydrocarbon may be due to the presence of

hydrocarbon degrading enzyme systems and the presence of catabolic genes involved in hydrocarbon degradation in the bacteria species (Kyung-Hwa *et al.*, 2006; Majid *et al.*, 2008).

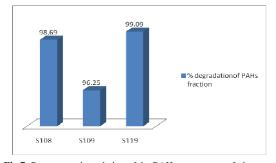


Fig 7: Percentage degradation of the PAHs component of the spent lubricating oil by *Bacillus sp* (S108), *Pseudomonas sp* (S109) and *Nocardia sp* (S119)

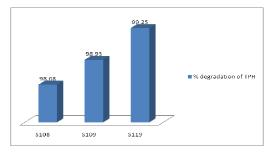


Fig 8: Percentage degradation TPH component of the spent lubricating oil by*Bacillus sp* (S108), *Pseudomonas sp* (S109) and *Nocardia sp* (S119)




Fig 9: GC-FID Chromatogram of Aliphatic Hydrocarbons from extracted spent lubricating oil in the control sample.




Fig 10: GC-FID Chromatogram of PAHs from extracted spent lubricating oil in the control sample

This study has shown that the use of native bacteria strains with petroleum hydrocarbon utilizing EKANEM JONATHAN OKO capabilities as seed unto oil-impacted environment could prove a more efficient process which would on the long run enhance sustainable development rather than the use of exotic bacteria strains and chemicals.

Conclusion: The indigenous bacteria capable of metabolizing lubricating oil were observed in this study. However, the biodegradation of petroleum and other hydrocarbon in the environment is a complex process whose qualitative and quantitative aspects depend on the nature and amount of the oil, nutrients, ambient environmental condition and the composition of the microbial community. Therefore, further research should be directed towards understanding the interaction between individual bacterium and the soil microbial community in influencing the effectiveness of a microbial association in oil degradation.

REFERENCES

- Abioye, O. P., Agamuthu, P and Aziz, A. R. (2012.) "Biodegradation of used motor oil in soil using organic waste amendments," *BiotechnologyResearch International*, vol. 2012, pp. 1-8.
- Adebusoye, S. A., Ilori, M. O., Amund, O. O., Teniola, O. D., Olatope, S. O (2007). Microbial degradation of petroleum hydrocarbons in a polluted stream. *World J. microbial. Biotechnol.*, 23: 1149-1159.
- Adeline, S. Y. Ting, Carol, H. C. Tan and Aw, C. S. (2009). Hydrocarbon-degradation by isolate *Pseudomonas lundensis* UTAR FPE2. *Malaysian Journal of Microbiology* 5 (2): 104-108.
- Amund, O.O., Omole, C.A., Esiobu, N. and Ugoji, E. O. (1994) Effects of waste engine oil spillage on soil physicochemical and microbiological properties. J. Sci. Res. Dev. 1, 61-64.
- Atlas, R. M. (1985). Effects of hydrocarbons on micro-organisms and biodegradation in Arctic ecosystems, in *Petroleum Effects in the Arctic Environment*, F. R. Engelhardt, Ed., pp. 63–99, Elsevier, London, UK.
- Atlas, R. M., and R. Bartha. (1973). Stimulated biodegradation of oil slicks using oleophilic fertilizers. Environ. Sci. Technol. 7:538-541.
- ATSDR (Agency for Toxic Substances and Disease Registry) Toxicology. (1997) Profile for used mineral base crankcase oil. Department of Health and Human Services, Public Health Service Press, Atlanta.

977

- Battersby, N. S. (2000). The biodegradability and microbial toxicity testing of lubricants - Some recommendations. *Chemosphere***41**: 1011-1027.
- Cheesbrough, M. (2006). *District laboratory practice in tropical countries*. Part 2. 2nd ed. Cambridge: Cambridge University Press.
- Clemente, A.R., anazawa, T.A and Durrant, L.R (2001). Biodegradation of polycyclic aromatic hydrocarbons by soil fungi. Brazilian Journal of Microbiology, 32:255-261. crude oil. Waste Management, 18: 293-299.
- Facundo, J. M. R., Vanessa, H-R.and Teresa, M. L. (2001) Biodegradation of diesel oil in soil by a microbial consortium. *Water Air Soil Pollut*. 128, 313-320
- Gerhardt, P., Murray, R., Wood, W and Kreig, N 1994. Methods for General and Molecular Bacteriology. American Society for Microbiology, Washington DC.
- Holt J.G, Kreig N.R, Sneath P.H.A, Stanley J.T, William S.T. (1994). Bergey's manual of Determinative Bacteriology. Baltimore, USA: William and Wikins 213pp.
- Idemudia, M. I., Osula, A. N and Odigie, M (2014). Comparative assessment of degradation potentials of bacteria and actinomycetes in soil contaminated with motor cycle spent oil. *Asian journal of science and technology vol.5, issue 8, pp* 482-487, august, 2014.
- Khan, J. A and Asthana, A (2011). A Study of Oil Degradation Potential of *Bacillus megaterium* Isolated from oil Contamination Sites in Lucknow. *Arch. Appl. Sci. res.*, 2011, 3(4): 513-517.
- Kulwadee, T., Vithaya, M., Prayad, P. and Attawut, I. (2001) Isolation and characterisation of crude oildegrading bacteria in Thailand. International Conference on New Horizons inBiotechnology, Trivandruim, India. 18th 21st April.
- Kyung-Hwa, B., Byung-Dae, Y., Hee-Mock, O., Hee-Sik, K., & In-Sook, L. (2006). Biodegradation of aliphatic and aromatic hydrocarbons by Nocardia sp. H17-1. Geomicrobiology Journal, 23(5), 253– 259.
- Lloyd, C. A., & Cackette, T. A. (2001). Diesel engines: Environmental impact and control. Air and Waste Management Association, 51, 805– 847.

- Lu, S. T, Kaplan, I. R. 2008. Characterization of Motor Lubricating Oils and Their Oil-Water Partition. *Environmental Forensics*,9(4): 295 – 309.
- Majid, Z., Mnouchehr, V., & Sussan, K. A. (2008). Naphthalene metabolism in Nocardia otitidiscaviarum strain TSH 1, a moderately thermophilic microorganism. Chemosphere, 72, 905–909.
- Malij, D., Olamia, Z and Holail, H (2013). Environmental Studies on the Microbial Degradation of Oil Hydrocarbons and its Application in Lebanese Oil Polluted Coastal and Marine Ecosystem, Int. J. Curr. Microbial. App. Sci (2013) 2(6): 1-18
- Mandri, T., & Lin, J. (2007). Isolation and characterization of engine oil degrading indigenous microorganisms in Kwazulu-Natal, South Africa. African Journal of Biotechnology, 6(1), 23–27.
- Marin, M. A., Pedrogosa, A. and Laborda, F. 1996. Emulsifier production and microscopical study of emulsions and biofilms from by the hydrocarbon utilizing bacteria *Acinetobacter calcoaceticus* MM5. *Applied Microbiology and Biotechnology*44: 660 – 667.
- Mills, A. L., Breuil, C., and Colwell, R. R. (1978). Enumeration of petroleum-degrading marine and estuarine microorganisms by the most probable number method. Canad. J. Microbiol. (24): 552-557.
- Mishra, S. J., Jyot, R. C., & Kuhad, B. L. (2001). Evaluation of inoculum addition to stimulate in situ Bioremediation of oily–sludge-contaminated soil. Applied Environmental Microbiology, 67(4), 1675–1681.
- Nweke CO, Okpokwasili GC (2003). Drilling fluid based oil biodegradation potential of a soil *Staphylococcus* species. Afr. J. Biotechnol., 2(9): 293-295.
- Obire, O. 1988. Studies on the biodegradation potential of some microorganisms isolated from water systems of two petroleum producing areas in Nigeria. *Niger. J. Microbiol.* 1, 81-90.
- Oboh, B. O., Ilori, O. M, Akinyemi, J. O and Adebusoye, S. A . (2006). Hydrocarbon degrading potentials of bacteria isolated from a Nigeria Bitumen (Tarsand) deposit. Nat. Sci., 4: 51-57.

- Odjegba, V.J and Sadiq, A.O (2002). Effects of spent engine oil on the growth parameters, chlorophyll and protein levels of Amaranthus hybridus L. The Environmentalist 22: 23-28.
- Odokuma L. O. and Okpokwasili G. C. (1993). Role of Composition in the Degradability of Oil Spill Dispersants.*Waste Manage*. 12: 39-43.
- Odokuma, L. O and Ikpe, M. D. 2003. Role of composition on the degradability and toxicity of drillingmuds. *Afri. J. Appl. Zool. Environ. Biol.* 5: 6-13.
- Odokuma, L. O. and Ibor, M. N. (2002) Nitrogen fixing bacteria enhanced bioremediation of crude oil polluted soil. Global Journal of Pure and Applied Sciences. 8 (4): 455-468.
- Odokuma, L.O and Okpokwasili, G.C(1993). Seasonal ecology of hydrocarbon-utilizing microbes in the surface water of a river. Environment Assess 27(3) 175-191.
- Okerentugba, P.O. and Ezeronye, O.U. (2003). Petroleum degrading potentials of single and mixed microbial cultures isolated from rivers and refinery effluents in Nigeria. *Afr. J. Biotechnol.* 2(9):288-292.
- Okpokwasili, G. C and James, W. A (1995). Microbial contamination of kerosene, gaoline, and crude oil and their spoilage potentials. *Material u organismen*, **29**: 147-156
- Okpokwasili, G.C. and Okorie, B. B. (1988).Biodeterioration potentials of microorganismsisolated from car engine lubricating oil. *Tribology International* **21**: 215-220
- Okpokwasilli, G.C (1994).Pollution control: The increasing role bioremediation. In: R. A. Borofice (ed.).*Biotechnology in National Development*. National Agency for Omotayo, A. E., Efetie, O. A., Oyetibo, G. O., Ilori, M. O and Amund, O. O. (2011). Degradation of Aviation

Fuel by Microorganisms Isolated from Tropical Polluted Soils. *Int. J. Biol. Chem. Sci.* 5(2): 698-708.

- Onuoha, S.C., Olugbue, V.U., Uraku, J.A and Uchendu, D.O (2011). Biodegradation potentials of hydrocarbon degraders from waste – lubricating oil spilled soils in Ebonyi State, Nigeria. International Journal of Agriculture and Biology, 13:586-590.
- Oyetibo, G. O., Ilori, M. O., Obayori, O. S and Amund, O. O. (2012). Biodegradation of Petroleum Hydrocarbons in the Presence of Nickel and Cobalt. J. Basic Microbial. DOI: 10.1002/jobm. 201200151.
- Philp, J. C., WhiteleyA. S, Ciric LandBailey, M. J. (2005). Monitoring bioremediation, in Bioremediation – Applied Microbial Solutions for Real-WorldEnvironmental Cleanup, ed by Atlas RM and Philp J. ASM Press, Washington, pp 237–268
- Reisfeld, A., Rosenberg, D., Belsky, I and Gutnick, D.L. (1972). Microbial degradation of crude oil: Factors affecting the dispersion in sea water by mixed and pure cultures. *Am Soc. Microbial*; 45(1): 180-209.
- Sebiomo, A., S. A. Bankole and Awosanya, A.O. (2010) Determination of the ability of microorganisms isolated from mechanic soil to utilize lubricating oil as carbon source. *African Journal of Microbiology Research*, 4(21): 2257-2264.
- Seely, H. W and Van-Denmark, P. J. 1981. Alaboratory Manual of Microbiology, 3rd edition. Freeman W.H AND Co, New York.
- Shojaosadati, S. A., Bagherzadeh-Namazi, A and Hashemi-Najafabadi, S. (2008) Biodegradation of used engine oil using mixed and isolated cultures. *Int J Environ Res* 2: 431-440.